## **DV-95F25**

### HDMI/DVI/VGA USB KVM Extender over IP with Video-Wall

The DV-95F25 is a perfect solution for HDMI/DVI/VGA with USB/IR/RS232 over IP based SFP Optical

Module. The system includes DV-95F25T

Transmitter (TX) and DV-95F25R Receiver (RX).

The TX connects to PC or Blu-ray player for the

HDMI/DVI/VGA source, the RX connects to

display, speaker, microphone, and USB devices. The

solution is based on the standard IP technology, the TX converts input signals (video, Audio,

USB, ...) to IP packets and Multicast/Unicast

to Gigabit Ethernet switch. On the other end of

RXs, receiving IP packets from Ethernet switch then



O Line /N Line Out

configured as Video-Wall displays. Perfect for AV Broadcasting, KVM Matrix Control,

Video-Wall applications like informational displays, entertainment, boardrooms,

courtrooms, medical, military, and education digital signage.

#### **Features**

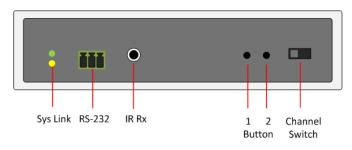
- Support 1080p or 1920x1200 HDMI/DVI/VGA resolution.
- Support standard LC/SC connector, SM/MM single core SFP module (1.25Gbps up).
- Support one-to-one (Unicast), one-to-many (Multicast) broadcasting.
- Support many-to-many Group Broadcasting if the Ethernet switch enabled the IGMP.
- Support USB for PC remote control.
- The Encoder/Decoder engine built with Scaler function, multiple RXs are flexible to be configured as Video-Wall displays with 180, 270° Rotation.
- Support both HDMI and 3.5mm stereo audio.
- ❖ The Receiver supports 3.5mm microphone.
- Support IR and RS-232 bridge option.
- Pure hardware design, plug-and-play, no any software installation required.
- Built-in HTTP for the IP address, device name, Multi/Unicast, Baud Rate, ... settings.
- Provide Connection Manager Software for Transmitters/Receivers Connection Management.
- Provide Video-Wall Manager Software for Video-Wall Configuration and Operation Management.
- FCC, CE, RoHS compliant.

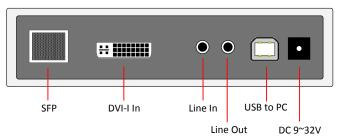
## Front, Rear View

#### **DV-95F25T**

#### **Front View**



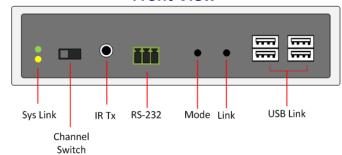


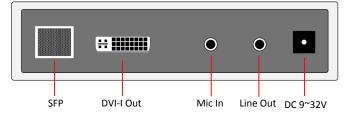


#### **DV-95F25R**

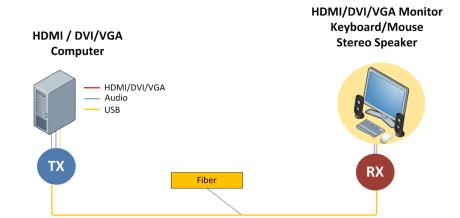
**Front View** 

**Rear View** 

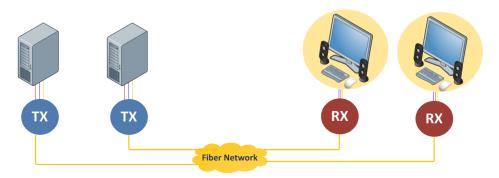




### **Direct Connection**



## **Many to Many**



# **Specification**

Model No.			Transmitters	Receiver
		lodel No.	DV-95F25T	DV-95F25R
Connectors	DVI-I connector for HDMI/DVI-D/VGA input		1	N/A
	DVI-I connector for HDMI/DVI-D/VGA output		N/A	1
	Power		DC 9~32V, 15W	DC 9~32V, 20W
	Network Port		1 x SFP Module with LC/SC connector, single core of SM/MM cable	
	US	SB Upstream (to PC)	1 x USB-B	N/A
	USB to Devices		N/A	2 x USB-A 2.0 + 2 x USB-A 1.1
	Mounting Holes		Yes	
	3.5mm Line-In		1	N/A
	3.5mm Mic-In		N/A	1
	3.5mm Line-Out		1	
	IR remote control (option)		1 x IR Blaster	1 x IR Receiver
	RS-232		Yes	
Resolution			1080p or PC 1920 X 1200 @ 60Hz	
Inter-connect Cable			Single Mode (3 KM), or Multi Mode (550 M) Optical Fiber	
Environment		Operation Temperature	0~50°C	
		Storage Temperature	-20~ 85°C	
		Humidity	0~80% Non-condensing	
Physical Properties		Material	Metal (Black)	
		Weight	453 g	458 g
		Dimension	150x110x28mm	150x110x28 mm

# Diagram

